SEA BEYOND



We're Acadian Plant Health

And we're changing the biostimulant game.

For over 40 industry-leading years, our goal has gone unchanged: provide the best seaweed extract products to our partners by bringing performance and sustainability together like never before. Acadian Plant Health is the largest independent marine plant harvesting, cultivation, and extraction company in the world. Acadian is an international leader in sustainable, science-based biological solutions for high-value specialty crops as well as broad-acre crops. We are committed to launching patented innovative products, with a focus on sustainability and regenerative agriculture. Acadian Plant Health products are used in over 100 crops in more than 80 countries worldwide.









sustainable processing harvesting and extracting

Acadian products are used in soil & foliar inputs on:





- 4 Not all Seaweeds are the Same
- 6 Enhancing your Crop's Potential
- 8 How APH Extracts Work
- 12 Performance and Sustainability
- 17 US Products
- 27 Canadian Products
- 34 Organic Products
- 35 Notes

2 ACADIAN PLANT HEALTH

Seaweed makes stronger plants.

NORTH AMERICAN PRODUCT GUIDE 3

Not all seaweeds are the same.

We use Ascophyllum nodosum to manufacture novel, proprietary products.

Ascophyllum nodosum, the most highly researched marine plant, grows exclusively in the inter-tidal zone of the North Atlantic Ocean. This species of marine plant was specifically selected, as it is comprised of a complex array of bioactive compounds with stress-mitigating properties.

Ascophyllum nodosum thrives in some of the most difficult growing conditions on the planet. Such as low tide when the temperature reaches -25°C/-13°F in winter and +40°C/+104°F in summer, and desiccation and submersion periods in salt water as the tides change.

Our Ascophyllum nodosum extracts modify the physiological processes in plants that enable them to effectively mitigate abiotic stress. Results include improved root growth and plant establishment, increased nutrient uptake, environmental stress tolerance, and enhanced quality and yield.

Our customized extraction process makes a big difference:

- It helps maintain the correct ratio of each ingredient in complex natural mixtures.
- It gives our extracts a unique and consistent biochemical composition, with a high concentration of stress-mitigating biomarkers.
- · It allows us to liberate more pure and bioactive compounds, so more of their natural strength is maintained, improving the strength of the plant.

We've got the richest concentration of bioactive compounds.

help produce energy for plants and encourage production of new compounds boosting plant production.

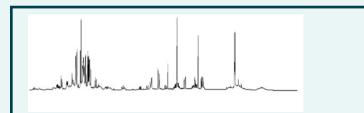


help plants adjust water levels, salt, and other substances within cells and better manage abiotic stress and protect chlorophyll.

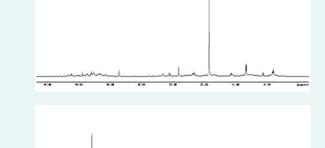
Mannitol protects and adjusts the amount of water in plant cells in times of water-related stresses.

Comparing Efficacy of Different Biostimulants

Seaweed extracts' biochemical composition is complex, so understanding the mechanism of action is intricate. Partnering with the National Research Council of Canada, we have identified a 'biochemical fingerprint' for our products using nuclear magnetic resonance (NMR) technology. This fingerprint shows that our products are biochemically unique and consistent in quality.







4.0



Organic acids



Alginic acid

helps chelate nutrients, making them more available to plants, and serves as a food source for beneficial soil microbes.



Oligosaccharides

elicit plant abiotic defense mechanisms to help keep plants healthy.



Fucose containing polysaccharides

increase antioxidant levels and help protect plants from stress in general.

APH Ascophyllum Extract

Produces a distinct NMR signature. The NMR peaks relate to organic compounds that can provide support to the plant that it is applied to.

Sargassum sp. Extract

Fewer NMR peaks are observed in extracts of this species.

Ecklonia sp. Extract

Fewer NMR peaks are observed in extracts of this species.

Enhancing your crop's potential.

A biostimulant is a substance or microorganism that, when applied to seeds, plants, or on the rhizosphere, stimulates natural processes to enhance or benefit nutrient uptake, nutrient use efficiency, tolerance to abiotic stress, crop quality, and yield. Biostimulants are not traditional fertilizers, nor do they have direct effects on pests. Instead, biostimulants are a category of plant nutrition and soil fertility products that, independent of their nutrient content, affect numerous natural pathways, thus increasing the availability or utilization of plant nutrients.

Our products are part of an integrated crop management approach that complements fertilizer, plant genetics, and crop protection products. APH extracts are scientifically proven to enhance both plants' tolerance to environmental stressors and overall health. Both of which are essential to protecting and improving yield.



Improved Abiotic Stress Management

APH seaweed extracts help plants to perform to their potential even under stressful conditions. Our research results show improved crop tolerance in the face of stressors like drought, heat, chill, salinity, and nutrient deficiencies.



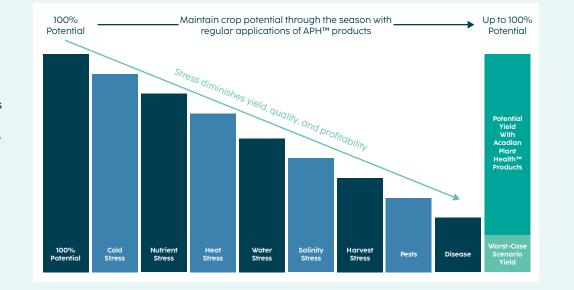
Improved Water Use Efficiency

The unique compounds found in our extracts are scientifically proven to help plants in water-stress situations. They help to "prime" plants to utilize their natural defense systems faster and more effectively, so they can maintain productivity and water balance in tough growing conditions like extreme heat and drought.

Improved Nutrient Uptake and Use

Our extracts' bioactive compounds help the plant to attract and absorb nutrients in the soil through chelation, and help plants with nutrient assimilation, translocation, and use. This all results in enhanced growth, fuelled by a suite of genes that are responsible for growth, metabolism, and stress response under limited nutrient conditions. Optimal nutrient availability provides plants with the nutrients they need for growth and minimizes yield reductions correlated to deficiencies.

When used throughout the season, biostimulants can influence crop stress resistance throughout the crop life cycle, supporting various physiological benefits at all stages of growth that collectively, lead to significant potential for increased yield, quality, and return on investment (ROI).



Rooted in research.



How APH extracts work.

Abiotic Stress Management

You can't control the weather, but you can control how plants defend themselves. Biostimulants allow plants to achieve a higher yield in situations where environmental conditions are not optimal.

APH biostimulants are a great agronomic tool, as they work with your plants' internal defense systems to deliver the following modes of action:

- Reduced damage to plant cells
- Protected growth during stress
- Ability to maintain water status during osmotic stress (which helps with cooling and transport of nutrients)
- Increased cell membrane stability, phenolic, and flavonoid compounds
- · Increase in levels of compatible osmolytes
- Increased antioxidant levels under stress
- Increased expression of stress response genes

Drought Stress

Solutions

APH effect on plant

- · Increased water use efficiency
- Better stress recovery
- Faster acclimation leads to recovery of higher stomatal conductance & greater photosynthetic activity during recovery
- Less wilting
- Increased growth under water stress
- Reduced lipid peroxidation

Metabolites

- Reduced MDA (a marker for cell membrane damage)
- Increased antioxidants (alpha tocopherol, ascorbic acid, superoxide dismutase, & total antioxidant capacity)
- · Increased betaines, plant growth regulators, chlorophyll, carotenoids, proline, & phenolic compounds

Gene expression

- Gene expression for stomatal control
- Increased expression of aquaporin genes

Salt Stress

Solutions

APH effect on plant

- · Decreased plant Na content
- · Maintains chlorophyll content

Metabolites

- · Increased antioxidants (alpha tocopherol, ascorbic acid, superoxide dismutase, & total antioxidant capacity)
- · Increased betaines, plant growth regulators, chlorophyll, carotenoids, proline, & phenolic compounds

Gene expression

- Increased expression of: SOS1 gene (Na/H antiporter removes Na from cells), NHX1 gene (moves Na into vacuole), HAK5 (takes up K instead of Na)
- · Differential micro RNA expression, leading to changes in gene expression

Heat Stress

Solutions

APH effect on plant

 Greater plant hydraulic conductivity - allows for more cooling and altered regulation of stomata, which causes reduced leaf temperature under heat stress, and less stomatal sensitivity to VPD (vapor pressure deficit)

Metabolites

- Increased cytokinins
- Increased SOD (superoxide dismutase, antioxidant) activity
- Reduced MDA (a marker for cell membrane damage)

Cold Stress

Solutions

APH effect on plant

 Reduced cellular damage under freezing temperatures – less electrolyte leakage

Metabolites

- Increased proline sugars, unsaturated fatty acids, & phenolic compounds
- · Increased antioxidants (alpha tocopherol, ascorbic acid, superoxide dismutase, & total antioxidant capacity)

Gene expression

- Decreased expression of sucrose & proline degradation genes
- Increased expression of proline biosynthesis genes



How APH extracts work

Plant & soil health benefits.

How do you know that APH extracts are a wise investment? Even in the unlikely event that your crops have no abiotic stress at all, the active ingredients in our extracts enable plants (and the soil they grow in) to reach their potential by helping with:

- Seed emergence & early growth
- Root growth
- Nutrient uptake and use
- Soil microbial activity
- Plant growth
- Photosynthesis
- Fruit set & size
- Post-harvest shelf life

Photosynthesis

APH effect on plant

- Increased chlorophyll content
- Increase in stomatal conductance that allows for greater photosynthesis

Metabolites

- Increased betaine production
- Increases photosynthetic pigments

Gene expression

- Enriched pathways for carbon metabolism & metabolic pathways
- Increased transcription of BDH & CMO

Nutrient Uptake

APH effect on plant

- · Increased nutrient levels (N, P, Ca, K, and others) through improved rooting
- · Improved growth (root and shoot) and yield under nutrient-limited conditions

Gene expression

- Increased expression of genes for productivity in limited phosphorous conditions
- Increased expression of metal & cation binding genes
- Increased expression of genes for nutrient uptake & transport

General Microbial Activity

APH effect on plant

- · Increased colony counts, soil respiration,
- & soil ATP (indicator of soil microbial biomass)
- More diverse microbiome

Gene expression

• Increased expression of genes for AMF, nodulation, & seed germination

Mycorrhizal Fungi Activity

APH effect on plant

- Stimulates AMF colonization of plant roots
- Increases spore germination, germ tube length, & branching

Gene expression

• Increased expression of genes involved in AMF accommodation

- Increased conversion of ammonium to glutamine · Increased activity of nitrate reductase, photochemical activity, & SOD (superoxide dismutase, antioxidant) · Elicitation of endogenous plant growth regulators, total cytokinin metabolites

 Modulated plant growth regulator genes Increased expression of flowering genes

 Increased functional nodules on the plant

Root Growth

APH effect on plant

· Greater root growth -

fresh & dry weight

Post-Harvest Shelf Life

APH effect on plant Increased firmness

Metabolites

- Reduced lipid peroxidation
- Reduced MDA (a marker for cell membrane damage)
- Increased antioxidants

Plant Growth

APH effect on plant

Increased fruit number and weight

Metabolites

Gene expression

Seed Emergence & Early Growth

APH effect on plant

· Increased emergence & early shoot length/weight

Metabolites

Increased alpha amylase activity

Nodulation Activity

APH effect on plant

Metabolites

- Flavonoids in root exudates
- Increase NOD factor
- production in rhizobium

The performance you want.

Our industry-leading biostimulant research and development offers a rich pipeline of sustainable products.

- World-class technology excellence centres: the Craigie R&D Centre for Innovation in Canada and the Formulation Centre of Excellence in the UK
- Tailored solutions to help improve crop productivity, since every grower faces different challenges
- We partner with the world's best private, university, and government scientists to provide credible research and support through our Acadian Open Academy™
- Our research is published in leading peer-reviewed scientific journals



Efficacy proven in the field

We conduct extensive field, greenhouse, and laboratory trials on a wide variety of crops, growing conditions, and environmental challenges. We've proven our products' efficacy in thousands of company and cooperative field trials around the world. Our team of specialists enables us to design best-use, targeted recommendations.



"Everything we do is focused on delivering solutions that perform where it matters most – in the field."

Dr. Sarah Maude, Vice President, Technology at Acadian Plant Health

Quality control at every stage

Our comprehensive, frequently audited Quality Assurance (QA) program ensures our products consistently meet and exceed customer expectations. Our QA team enforces strict standards of excellence at every step of the operation. From harvesting to final delivery, this commitment ensures our customers receive top-quality products.

The sustainability you need.

We're moving in the right direction through regenerative agriculture.

Regenerative agriculture's highest priority is to protect the soil as a habitat for a rich ecosystem of microorganisms and a storage sink for carbon. Implementing regenerative agriculture methods yields benefits for growers, consumers, the environment, and the world.

Adding our biostimulant solutions to your crop care inputs can help you to move to regenerative agriculture methods without sacrificing productivity or yield in a cost-effective way. Improving plant nutrition and soil health – both of which are foundational to any regenerative and sustainable agri-food system – is how to get there.

Why we need healthy soil.

Soil h ecosy soil h chem the m to sus Exter encou proxi grow their

How APH extracts improve soil micro-biodiversity:

- Increased growth of arbuscular mycorrhizal fungi
- Enhanced plantmicrobe symbiosis
- Optimized nutrient
 availability
- Promotes carbon content in soil through the development of healthier soil and increased root biomass

- Increased root
 nodulation
 helps the plant to
- helps the plant to absorb nitrogen and use fertilizer more efficiently
- CO₂ "storage sink" Plants absorb carbon dioxide during photosynthesis and convert it into carbohydrates, which they use to grow leaves, stems and roots
- Av
 mi
 our
 par
 for
 est
 wh
 imi

Soil health is the capacity of soil to function as a vital living ecosystem that sustains plants, animals, and humans. Although soil health is dependent on a delicate balance of physical, chemical, and biological elements, the microbiome is perhaps the most important building block, as it has immense potential to sustainably improve plant productivity.

Extensive research has shown that soil health is nurtured by encouraging soil's complex web of microbial life. Due to their proximity to plant roots, soil microbes directly influence plant growth, health, and productivity. Plants also actively influence their rhizosphere microbiome by releasing molecules to stimulate beneficial microbial activity.

Increased soil aggregation and improved soil structure

A well-developed microbiome

out-competes pathogens, allowing for better crop establishment, which can lead to improved yields

43%^{*}

increase in functional nodules

Research found a **52%*** increase in microbial activity during drought stress

Seaweed is a regenerative resource, and we work hard to keep it that way.

At Acadian Plant Health, longevity of our raw materials supply is important to us, because it ensures we can supply the agricultural industry in a sustainable way. We carefully oversee every step of our raw material harvest to ensure a healthy habitat for the animals and other marine plants. In fact, we can guarantee a supply of high-quality products while doing so sustainably.

Our harvesting allows for faster regrowth

We responsibly harvest less than 25% of the allowed quota of our raw material, using tools that are gentle on the ecosystem and allow for quick regrowth of the resource. After decades of harvesting, we're able to determine the impact on the biomass and height of the seaweed. Our research shows no significant decrease in the biomass and in some cases, the biomass even increased! We're proud to say that our world-leading resource management system has led to a seaweed stock that is both plentiful and healthy.

We monitor all stages of harvesting to guarantee a long-term supply

We have a dedicated research and regulatory team to ensure we're operating in an environmentally sound business model. This includes our tools and techniques, as well as where and how often we harvest *Ascophyllum nodosum*. Our team includes specialists with PhDs, and their job is to monitor the growth and ecology of the *Ascophyllum nodosum* seaweed beds, with a focus on ensuring we keep this valuable resource. Because of this, we are granted long-term governmental licenses, which allows us to ensure security of supply globally.

Our products. United States

18	Acadian®
20	AscoStar™
22	Stimplex®
25	Togale®







ACTIVE INGREDIENT	Ascophyllum nodosum
FORMULATION	Acadian LSC: Liquid Acadian Organic: Liquid
MODE OF ACTION	Biostimulant
PACKAGING	Acadian Organic LSC Case: 2.5 gal x 2 Tote: 264 gal
	Acadian LSC Conventional Case: 2.5 gal x 2 Tote: 264 gal

Add Acadian® to your crop program to keep plants in peak condition and ready to fend off what the season has in store. Acadian can be applied on a variety of specialty crops throughout the season to help with production including improving early season growth, enhancing nutrient uptake, flowering, and fruit development. Acadian helps plants manage environmental stresses and helps to release soil nutrients for plant uptake during critical growth and development.



- Acadian improves plant establishment, root structure, and mass, which leads to improved plant establishment and facilitates greater uptake of water and nutrients
- Containing natural chelators (which bind to micronutrients), Acadian improves the bioavailability and transport of nutrients within the plant
- By increasing chlorophyll production within the plant, Acadian improves photosynthesis for greater plant productivity
- Acadian activates antioxidant production and increases water retention, which reduces the impact of environmental stresses including drought, salinity, heat, and chill
- Increases fruit and vegetable quality and uniformity, with better sizing, reduced culls, delayed senescence, higher brix, and increased post-harvest shelf life



APPLICATION METHODS AND RATES

For information on optimal application rates and timings for your crop, and for crop-specific usage rates and timings, please refer to the label.

CROP	RATE PER ACRE	RECOMMENDATIONS & TIMING		
Fruit Crops				
Stone Fruit, Pome Fruit, Cherries, Citrus, Wine Grapes, Table Grapes	64 to 128 ounces per acre	Starting at regrowth in the spring, repeat treatments every 7-30 days. At transplanting, a root treatment can be used. Post-harvest applications can be		
Caneberries, Bushberries, Strawberries	64 ounces per acre	made every 1-4 weeks from harvest to dormancy. Applications can be ma either foliar or to the soil. Apply 3-5 days prior to an anticipated plant stre		
Vegetable Crops				
Root and Tuber Vegetables, Legumes, Potatoes, Peanuts	48 to 64 ounces per acre	Start applications at planting with repeat treatments every 7-30 days. Applications can be made either foliar or to the soil. Apply 3-5 days prior to		
Leafy Vegetables	32 to 64 ounces per acre	anticipated plant stress.		
Nuts				
Almonds, Hazelnuts, Pistachios, Tree Nuts	64 to 128 ounces per acre	Starting at regrowth in the spring, repeat treatments every 7-30 days. At transplanting, a root treatment can be used. Post-harvest applications can be made every 1-4 weeks from harvest to dormancy. Applications can be made either foliar or to the soil. Apply 3-5 days prior to an anticipated plant stress.		
Field Crops				
falfa, Corn, Cotton, Hops, Rice 32 to 64 ounces per acre		Start applications at planting with repeat treatments every 7-30 days. Applications can be made either foliar or to the soil. Apply 3-5 days prior to anticipated plant stress.		
METHOD	APPLICATION INFORMATION	NOTES		
Rooting	Prior to or at transplanting, treat roots with a solution of Acadian After transpl at the rate of 0.1-0.7% solution.			
Drench	Apply soil drench using dilution of 0.45 ounces per gallon.	Applications can be made at 1- to 3-week intervals throughout the growing season.		
Soil	Soil-applied treatments can be made by mixing with soil-applied fertility, directed sprays to the soil, side-dress treatments, and applications through irrigation systems.	Applications can be made at 2- to 4-week intervals throughout the growing season. Avoid heavy irrigations following application.		
Foliar	Foliar spray should be applied as a fine mist, with low fluid velocity until the foliage is wet. See label for crop specific application timings.	Do not apply in rain, high winds, or extreme temperature conditions; Apply during the cool part of the day or when temperatures are <85 degrees Fahrenheit; Do not spray just before or after rainfall or sprinkler irrigation; Use a surfactant for maximum dispersal and leaf adherence.		
Late Season & Post Harvest	7.5 to 11 ounces	An excellent way to encourage root growth and prepare perennial crops for next season's early growth.		

Compatibility: Acadian is compatible with most insecticides, fungicides, and fertilizers. Some pH adjustments may be required with acidic mixtures. Add surfactants after the product has completely dissolved in the tank solution. When mixing with calcium products, thoroughly mix Acadian with the water in the tank prior to adding the calcium product. If interaction of chemicals is unknown, a "jar" compatibility test is recommended.





ACTIVE INGREDIENT	Ascophyllum nodosum
FORMULATION	Powder
MODE OF ACTION	Biostimulant
PACKAGING	USA Case: 44 lb

AscoStar™ is an organic concentrated dry powder derived from Ascophyllum nodosum, which is specially formulated to support early growth phases of plants. Ideal for use at seeding and transplant to support nutrient uptake through the natural chelators, improving bioavailability and transport of nutrients to the plant. AscoStar boosts root and stem growth, getting plants off to a good start.

The powder formulation is easily absorbed during this critical period, stimulating rooting and the rhizosphere microbial community, leading to improved plant establishment. AscoStar helps reduce stress at the time of transplanting and promotes vegetative growth. AscoStar can be applied to the soil, foliar and through irrigation systems (drip, sprinkler) and is compatible with most fertilizers, herbicides, insecticides, and fungicides.

PRODUCT BENEFITS

- Developed for applications to support early growth phases via soil and foliar applications
- Promotes strong root initiation, vigorous vegetative growth and development, plants benefit from faster establishment
- Actively promotes uptake and transport of nutrients
- Reduces the time to overcome stress from transplanting
- Increases plant resilience to abiotic stress, supports plants with vegetative growth in normal growing conditions and during environmental stress
- AscoStar is water soluble and suitable for use in liquid, foliar, soil applied and fertigation applications

ACCO			
ASCO		IAR	1
0 - 0 - 17		DARCHOME FOR URL Austrolog [®] a water soluble and is surplie for use in type! Inlast, soil aspired, impoles, and temporar applications.	
		Nating Indexchines When possible, and Assolver" As the spray or furtilizer tool may find. All fact the manage container with cleare write, begin replacing and	1
GUARANTEED ANALYSIS Soluble Potosh (K.C)	17%	 Antion Applications: Use writingly write for paint speed speed speeds. The follow prior characteristic product as a fraction with the final write to profit the follows is not \$50 rest fraction quarks derived priors of measure or write characteristic parts. 	
Derived from seaweed extract: kelp (As		A set of the set of th	
nodosum) and potossium hydroxide		that be approximate the second second to be not to second with an an- shead being disected sprays to the set, above, neutroness, applications directly, the argument provides provided which effectively apply	13
F000148		Lettered to second approximation of the second seco	E
Information regarding the contents and levels of metals product is evaluable on the internet of http://www.acpfo	in the story/metal.tend	integration of the conjugated rates, for more controls with all or drap relighters, sould after the relation to fully presentated. Hypothis ensure underse conversion, than have able clears water to come underset of product Associations important	
Benefits of Oue Consident use of Acadhar" supplements a notifies program. One Anathar" to increase yield and pair plant muttiles, improve plant adultationment and development, and measures may periodal during periods of dress. It adults		Conj. La survey and a factorian. To announce for an additionant of non- bandaginess two non-services at factorian." In the conjunction waves per Paperson of early conjunct to survey lateral and the Palane sources per Paperson of early per to survey lateral Read Remark Applications. According to survey and their wave phone and hadron response to wave provide stage to survey and their wave phone and their survey for wave and assess for survey and their survey and an advantage of the survey provide stage to survey and their wave phone and survey.	
The levels of major and minor numbers must be adapted to so production. Storage and Handling: Product alcohol be atomic owny from:			
heat." Consultable Austhor" a consultat with our betlieve, h	whiches Louisview	GEMINELARMICATION INTEL Breastanning, Reparkite Coast, Cons. Brobarns, Corton, Presnan, Antonias and Revise Aug. 1 to 1 provide part acto driving or granting with repart heatment many 1. No. 3 pp. Applications and in actors of the failer failer on the Fail of Aught 1-1 drags prior to an enhanced plant draw.	
and mechades. Some pill adjustments may be required with auchorours ather the product has completely devolved in the relang with carbon products, thoroughly mix Accelors' with prior to adding the addust product. It interaction of devolution	tool solution, When the woller in the tool.	patients of water, in a receivation active, waters without explore period of the	
prior is adding the califum product if interaction of chanical compatibility test is recommanded.	kis unicom, a "Je"	Wands Prevented Dragos Daws, Howa, Radow, etc.). Apply that a sound-part more energy on grants in the spring. Repear Neutronics areas Acid place Ar- terogramming, a root treatment can be used. Revearing Replacing a set to estable apply. Let seek han becault is concreases. Applyingtion can be made when these on the used Apply 1.5 Mary prior to a set and replace affect the one of the used Apply. 15 Mary prior to a set and replace there is a the set of the used Apply. 15 Mary prior to a set and replace affect the used Apply. 15 Mary prior to a set and replaced prior to be used.	1000
WARKET'S EXCLUDED The resolution waters for the evolution	ordered in Constant	Index way to seak that found to memory Application can be needed after the or to fine all Applications provide unrequired particles release attentional applications services at anot exemption from on Polymerical trease attences	
description and a tweenable III for the actionse stated on the later of with the description under neuronal conditions of one chair region, methods will consequences neuronal because of such factors to result or condi- maticable of the neuronal draw or approximate of a description condi- maticable of the neuronal draw or approximate. If a description condi-			
NAMENCY EXCLUSION The result share a servers for the probability of the probability of the server of the probability of the probability of the probability of the probability of the probability of the probability of the probability of the probability of the probability of the probability of the probability manufacts then a the probability of the probability of the probability manufacts the probability of the probability of the probability manufacts then a the probability of the probability of the probability manufacts then a the probability of the probability of the probability manufacts then a the probability of the probability of the probability manufacts then a the probability of the pr	nalas to anti-terrape nalas to anti-terrape as a right unitary	Manufactured and guaranteed by: Acadian Seoplanis Limited	
		30 Brown Avenue Disn'mouth, Nova Scollar Canoco, 808 (35	26
A OUDT	0	Tec: +1902 458 3540 Fre: +1902 488 3474	1.000
OMRI	With the	· RECORT OF GROOM	
fortigen the definery	20	And the second se	
		A Contraction of the second	1
OMRI	۲	Fox -1102 ellt bile m MotorC of Linear Antipheter Content	

APPLICATION METHODS AND RATES For information on optimal application rates and timings for your crop, and for crop-specific usage rates and timings, please refer to the label.

CROP	RATE PER ACRE	RECOMMENDATIONS & TIMING	
Fruit & Nut Crops			
Strawberry	1 to 2 lbs per acre	Apply at planting with repeat treatments every 7-30 days. Applications can be made either foliar or to the soil. Apply 3-5 days prior to anticipated stress event.	
Woody Perennials (Trees, Vines, Bushes)	1 to 4 lbs per acre	Apply starting at growth in the spring. Repeat treatments every 7-30 days. At transplanting, a root treatment can be used. Post-harvest applications can be made every 1-4 weeks from harvest to dormancy. Applications can be made either foliar or to the soil. Apply 3-5 days prior to an anticipated plant stress.	
Vegetable Crops			
Vegetable Crops	1 to 2 lbs per acre	Apply at planting with repeat treatments every 7-30 days. Applications can be made either foliar or to the soil. Apply 3-5 days prior to anticipated stress event.	
Field Crops			
Corn, Soybeans, Cotton, Peanuts, Potatoes	1 to 2 lbs per acre	Apply at planting with repeat treatments every 7-30 days. Applications can be made either foliar or to the soil. Apply 3-5 days prior to an anticipated stress event.	
Hydroponics			
Hydroponic Applications	Dilute to ratio of 0.13 to 0.25 dry ounces per 100 gallons of water.	In a recirculation system, replace solution regularly (every 1-2 weeks). In a non-recirculation system, apply solution with every pulse.	
METHOD	APPLICATION INFORMATION	NOTES	
Rooting/ Transplant	To encourage the establishment of new transplants, treat roots with a solution of AscoStar at the rate of 2.5 to 7.5 dry ounces per 20 gallons of water prior to transplanting.		
Soil	Soil applied treatments can be made by mixing with soil-applied fertility, directed sprays to the soil, side-dress treatments, applications through the irrigation systems or other methods which effectively apply AscoStar to the soil. Refer to label for crop specific rates and application timing.	Avoid heavy irrigation following application as that could leach material beyond the root system of the crop.	
Foliar	Foliar spray should be applied as a fine mist, with low fluid velocity until the foliage is wet. See label for crop specific rates and application timings.	For best results apply during the cool part of the day or when temperatures are below 85°F. Do not spray just before or after rainfall or sprinkler irrigation. Use a mild rate of surfactant for maximum dispersal and leaf adherence.	
Late Season & Post Harvest	AscoStar is an excellent way to prepare perennial crops for next season's growth. Apply to the soil or foliar using above methods. Refer to label for crop specific rates and application timing.	Post-harvest applications can be made every 1-4 weeks from harvest to dormancy.	

Compatibility: AscoStar is compatible with most insecticides, fungicides, and fertilizers. Some pH adjustments may be required with acidic mixtures. If surfactants are used, please add at the end of the tank mixing process. When mixing with calcium products, thoroughly mix AscoStar with the water in the tank prior to adding the calcium product. If interaction of chemicals is unknown, a "jar" compatibility test is recommended.



ACTIVE INGREDIENT	Ascophyllum nodosum
FORMULATION	Liquid
MODE OF ACTION	PGR (EPA Approved)
PACKAGING	Case: 2.5 gal x 2 Tote: 264 gal

Set the stage for stronger growth and higher yields. Add Stimplex® to your crop nutrition program to improve root and shoot growth as well as stress tolerance. Stimplex is an EPA registered plant growth regulator (PGR) derived from *Ascophyllum nodosum* that triggers a biological response equivalent to 100 ppm of cytokinin. It improves growth and development of plants by working at the cellular level to improve the production of naturally occurring plant hormones and activating pathways that increase stress tolerance, stimulate root growth, and improve nutrient uptake. Optimum nutritional uptake and increased tolerance to environmental stress lead to greater yields and better quality crops—results you can measure.

PRODUCT BENEFITS

- Formulated to increase root initiation and growth which helps absorb more water and nutrients from the soil enhancing vegetative growth
- Increases the plant's ability to uptake and utilize nutrients in the soil as well as utilize water more efficiently
- Applied as a foliar treatment, Stimplex ensures crops have access to nutrients and growth promoters during critical flowering and fruit set growth stages
- Improves crop tolerance to stressful growing conditions by promoting stress protective compounds like antioxidants and cytokinins within the plant
- Improves fruit growth, weight, maturation, quality attributes, and yield
- Stimplex improves fruit firmness and post-harvest storage

APPLICATION RATES AND TIMING

For information on optimal application rates and timings for your crop, and for crop-specific usage rates and timings, please refer to the label.

CROP	RATE PER ACRE	RECOMMENDATIONS & TIMING
Fruit Crops		
Bushberries, Caneberries, Cranberry	32 to 96 fluid ounces per acre	1st application: 4 weeks pre-bloom; 2nd application: 2 weeks pre- bloom; Repeat: every 2-4 weeks during summer months; Post-harvest application: 2-4 weeks after harvest.
Strawberry	48 to 96 fluid ounces per acre	Pre-plant: 0.15-1.00% solution; Repeat: soil applications every 2 weeks until harvest is complete.
Citrus	64 to 128 fluid ounces per acre	1st application: pre-bloom; 2nd application: post-bloom; Repeat: every 2-4 weeks; Soil applications during root flush; Apply prior to stress and fruit drop periods.
Grapes (Table, Raisin, Juice)	40 to 128 fluid ounces per acre	1st application: 1-4 inch shoot growth (foliar and soil); 2nd application: 10-12 inch shoot growth (foliar and soil); 3rd application: 5 days pre-bloom (foliar). Avoid foliar pre-bloom application in varieties that are prone to under shatter. Use high rate in pre-bloom sprays on varieties that tend to over shatter. 4th-6th applications: sizing sprays (foliar); 7th application: veraison (foliar and soil); Repeat: every 2-4 weeks during summer months; Post-harvest application: 2-4 weeks after harvest.
Grapes (Wine)	40 to 128 fluid ounces per acre	1st application: 1-4 inch shoot growth (foliar and soil); 2nd application: 10-12 inch shoot growth (foliar and soil); 3rd application: 5 days pre-bloom (foliar). Avoid foliar pre-bloom application in varieties that are prone to under shatter. Use high rate in pre-bloom sprays on varieties that tend to over shatter. 4th application: 'BB' sized berries (2-3mm) (foliar); 5th application: veraison (foliar and soil); Repeat: every 2-4 weeks during summer months; Post-harvest application: 2-4 weeks after harvest.
Pome Fruit	40 to 128 fluid ounces per acre	1st application: pre-pink; 2nd application: pink bud; 3rd application: 7-10 days post-petal fall; 4th application: 1/2-3/4 inch fruit; Repeat: every 2-4 weeks; Post-harvest application: 2-4 weeks after harvest.
Stone Fruit	48 to 128 fluid ounces per acre	1st application: pink or white bud; 2nd application: petal fall; 3rd application: jacket split; Repeat: every 2-4 weeks; Post-harvest application: 2-4 weeks after harvest.
Cherry	48 to 128 fluid ounces per acre	1st application: white bud; 2nd application: petal fall to shuck fall; 3rd application: exposed young fruit; 4th application: straw color. Apply with gibberellin sprays. Avoid sprays after straw-colored fruit on non-gibberellin blocks where early market is desired. Repeat: during times of stress; Post- harvest application: 2-4 weeks after harvest.
Vegetables		
Brassica (Cole) Leafy Vegetables, Cucurbits, Fruiting Vegetables	40 to 96 fluid ounces per acre	1st application: soil or transplant treatment at planting; Repeat: soil or foliar applications every 2-3 weeks until harvest is complete.
Bulb Vegetables	40 to 96 fluid ounces per acre	1st application: soil applied treatment at planting; Repeat: soil or foliar applications every 2-3 weeks until harvest is complete.
Leafy Vegetables	40 to 96 fluid ounces per acre	1st application : foliar application at the 2-4 leaf stage; Repeat : foliar application every 2-3 weeks until harvest is complete.
Legumes, Root & Tuber	32 to 96 fluid ounces per acre	1st application: soil applied treatment at planting; Repeat: soil or foliar applications every 2-3 weeks until harvest.
Fruiting Vegetables	40 to 96 fluid ounces per acre	1st application: soil or transplant treatment at planting; Repeat: soil or foliar applications every 2-3 weeks until harvest is complete





Nuts		
HazeInuts	40 to 128 fluid ounces per acre	1st application: pre-bloom; 2nd application: post-bloom; Repeat: every 2-4 weeks until harvest; Post-harvest application: 2-4 weeks after harvest.
Other Nuts (Beechnut, Brazil Nut, Butternut, Cashew, Chestnut, Chinquapin, Hickory Nut, Macadamia Nut, Pecan, Walnut)	64 to 128 fluid ounces per acre	1st application: pre-bloom; 2nd application: approximately 2 weeks after bloom.
METHOD	APPLICATION INFORMATION	NOTES
Rooting & Transplant	Treat roots with a solution of Stimplex at the rate of 0.15-1.00% solution (19-128 fluid ounces per 100 gallons of water) prior to transplanting.	After transplant application, growers can transition to a drench treatment or soil application.
Drench	Apply soil drench using dilution of 0.30-0.70% solution (38-90 fluid ounces per 100 gallons of water) ounces per gallon.	Applications can be made at 1- to 3-week intervals throughout the growing season.
Soil	Soil-applied treatments can be made by mixing with soil-applied fertility, directed sprays to the soil, side-dress treatments, and applications through irrigation systems.	Avoid heavy irrigation following application.
Foliar	See label for crop-specific application timings.	Do not apply in rain, high winds, or extreme temperature conditions; Apply during the cool part of the day or when temperatures are <85 degrees Fahrenheit; Use a surfactant for maximum dispersal and leaf adherence.
Late Season & Post Harvest	Apply Stimplex to the soil or foliage using the above methods. Stimplex is not intended to be applied to an edible food commodity after harvest.	Soil or foliar application.

Compatibility: Stimplex is compatible with most insecticides, fungicides, and fertilizers. When mixing with calcium products, thoroughly mix Stimplex with the water in the tank prior to adding the calcium product. If interaction of chemicals is unknown, a "jar" compatibility test is suggested.



Tame a tough season with Toggle[®]. Toggle is specially formulated for row crops. Growers can use this innovative technology to improve plant growth and development as well as defend against yield- robbing abiotic stress. It also gives plants the natural ability to better utilize nutrients so that your nutrient management program delivers more of a positive impact while encouraging the plant to boost its own defenses against negative environmental impacts such as heat stress and times of reduced moisture.

With the versatility to apply in-furrow or by foliar application, Toggle works synergistically with your existing nutritional program to reduce the impact of stress throughout the growing season.

PRODUCT BENEFITS

- Toggle improves root initiation, elongation, and branching, which leads to improved plant establishment and facilitates greater uptake of water and nutrients
- Containing natural chelators (which bind to micronutrients),
 Toggle improves the bioavailability and transport of
 nutrients within the plant
- By increasing chlorophyll production within the plant, Toggle improves photosynthesis for greater plant productivity
- Toggle activates antioxidant production and increases
 water retention, which reduce the impact of environmental
 stresses including drought, salinity, heat, and chill
- Toggle helps plants produce energy, and its components act as precursors that encourage plants to produce new active compounds that in turn boost crop quality and yield

ACTIVE INGREDIENT	As
FORMULATION	Lio
MODE OF ACTION	Bi
PACKAGING	Са

Liquid Biostimulant Case: 2.5 gal x 2 Tote: 264 gal



APPLICATION METHODS AND RATES

For information on optimal application rates and timings for your crop, and for crop-specific usage rates and timings, please refer to the label.



CROP	APPLICATION INFORMATION	RATE PER ACRE	RECOMMENDATION & TIMING
Corn (Field Corn, Silage, Sweet Corn, Popcorn, Seed Corn)		32 to 48 ounces	Foliar broadcast spray at V4-VT. Note: Always follow fungicide labels regarding surfactant use at/near tassel stages.
Soybeans		32 to 48 ounces	Foliar broadcast from V4-R3
Wheat	1st	32 to 48 ounces	At tiller initiation
	2nd	32 to 48 ounces	At early boot to early panicle emergence
Cotton	1st	32 to 48 ounces	Foliar broadcast at pinhead square
	2nd	32 to 48 ounces	Foliar broadcast 2 weeks after pinhead square
Rice	1st	32 to 48 ounces	Foliar broadcast at tiller initiation
	2nd	32 to 48 ounces	Foliar broadcast at early panicle emergence
Alfalfa, mixed hay	1st	32 to 48 ounces	Soon after each cutting
	2nd	32 to 48 ounces	2 weeks after cutting
Potatoes	1st	32 to 48 ounces	At tuber initiation
	2nd	32 to 48 ounces	Through late tuber set (if more potatoes are desired)
Peanuts	1st	8 ounces	In-furrow or banded at planting OR with row starter
	2nd	32 to 48 ounces	After plants are established through to harvest

Compatibility: Toggle is compatible with most insecticides, fungicides and fertilizers. When mixing with calcium products, thoroughly mix Toggle with the water in the tank prior to adding the calcium product. If interaction of chemicals is unknown, a "jar" compatibility test is suggested.

Our products. Canada

28	Advassa™
30	AscoStar™

32 Stella Maris®





Advassa[™] is a new highly concentrated biostimulant for broad acre and row crops, that fortifies plants against the numerous stressors that can chip away at yield throughout the growing season. Advassa supports improved yield and defends against yield-robbing impacts by supporting root growth and plant establishment, boosting nutrient use efficiency, and helping plants increase tolerance to environmental stressors like drought, heat, chill, and salinity.

PRODUCT BENEFITS

- Advassa improves plant establishment, root structure, and mass
- Optimizes plant nutrient availability throughout the growth cycle and creates conditions for root growth, plant vigor, and increased yield.
 - Advassa contains natural chelators that bind to micronutrients leading to improved uptake and translocation within the plant
 - Increases AMF (arbuscular mycorrhizal fungi) colonization and nodulation. AMF facilitate the uptake of nutrients by effectively extending the reach and increasing the surface area of a plant's root system
- Promotes antioxidant production which aids in stress tolerance and improves photosynthesis by increasing chlorophyll production for better vegetative growth
- Improves plants' tolerance to abiotic stress conditions such as heat, chill, salinity, and drought:
 - Helps regulate water loss through stomata in times of drought which improves moisture retention and reduces wilt
 - Increases plant salt tolerance in both saline soils and irrigation

FORMULATION	Liquid
MODE OF ACTION	Biostimulant
APPLICATION	In-Furrow 55 mL/ac Foliar 235-330 mL/ac Irrigation
PACKAGING	Canada Case: 2 x 10 L

ADVASSA

APPLICATION METHODS AND RATES

For information on optimal application rates and timings for your crop, and for crop-specific usage rates and timings, please refer to the label.

CROP	APPLICATION INFORMATION	RATE PER ACRE	RECOMMENDATION & TIMING
Canola	1st	55 mL	In-furrow or banded at planting OR with row starter
	2nd	235-330 mL	At herbicide timing, after cotyledon stage
Cereals	1st	55 mL	In-furrow or banded at planting OR with row starter
	2nd	235-330 mL	At tiller initiation
	3rd	235-330 mL	At early boot to early panicle emergence
Dry Beans & Pulses	1st	55 mL	In-furrow or banded at planting OR with row starter OR inoculant
	2nd	235-330 mL	Applied soil or foliar at the R1-R3 stage
Corn (Field corn, Silage, Sweet Corn, Popcorn, Seed Corn)	1st	55 mL / 2 ounces	In-furrow or banded at planting OR with row starter
	2nd	235-330 mL	Foliar broadcast spray at V4-VT
Soybeans	1st	55 mL	In-furrow or banded at planting OR with row starter OR inoculant
	2nd	235-330 mL	Foliar broadcast spray at V4-R3
Potatoes	1st	55 mL	In-furrow or banded at planting OR with row starter
	2nd	235-330 mL	At tuber initiation
	3rd	235-330 mL	2 weeks after tuber-initiation treatment
	4th	235-330 mL	Through later tuber set
Alfalfa, mixed hay	1st	55 mL	In-furrow or banded at planting OR with row starter
	2nd	235-330 mL	Soon after each cutting
	3rd	235-330 mL	2 weeks after cutting
Root crops (Sugar Beet, Turnips, Swedes)	1st	55 mL	In-furrow or banded at planting OR with row starter
	2nd	235-330 mL	Applied soil or foliar at 80% row closure
	3rd	235-330 mL	Applied soil or foliar at 100% row closure
Onions	1st	55 mL	In-furrow or banded at planting OR with row starter
	2nd to 5th	235-330 mL	Applied soil or foliar every 2 weeks beginnings at early bulbing (3-4 treatments)
Carrots	1st	55 mL	Soil applied at or near planting
	2nd	235-330 mL	Applied soil 3 weeks after the last application
	3rd	235-330 mL	Applied soil 3 weeks after the last application
Sunflowers	1st	55 mL	In-furrow or banded at planting OR with row starter
	2nd	235-330 mL	At fungicide timing, late vegetative/early reproductive stage

Compatibility: Shake well before use. Dilute Advassa in water at a minimum rate of 10 gallons per acre and agitate thoroughly. Advassa can be tank mixed with most commonly used fertilizers, herbicides, fungicides, and insecticides. If interaction with chemicals is unknown, a "jar test" is recommended.









ACTIVE INGREDIENT	Ascophyllum nodosum
FORMULATION	Powder
MODE OF ACTION	Biostimulant
PACKAGING	Canada Case: 20 kg

AscoStar[™] is an organic concentrated dry powder derived from *Ascophyllum nodosum*, which is specially formulated to support early growth phases of plants. Ideal for use at seeding and transplant to support nutrient uptake through the natural chelators, improving bioavailability and transport of nutrients to the plant. AscoStar boosts root and stem growth, getting plants off to a good start.

The powder formulation is easily absorbed during this critical period, stimulating rooting and the rhizosphere microbial community, leading to improved plant establishment. AscoStar helps reduce stress at the time of transplanting and promotes vegetative growth. AscoStar can be applied to the soil, foliar and through irrigation systems (drip, sprinkler) and is compatible with most fertilizers, herbicides, insecticides, and fungicides.

PRODUCT BENEFITS

- Developed for applications to support early growth phases via soil and foliar applications
- Promotes strong root initiation, vigorous vegetative growth and development, plants benefit from faster establishment
- Actively promotes uptake and transport of nutrients
- Reduces the time to overcome stress from transplanting
- Increases plant resilience to abiotic stress, supports plants with vegetative growth in normal growing conditions and during environmental stress
- AscoStar is water soluble and suitable for use in liquid, foliar, soil applied and fertigation applications

ASCO	CTAD
ASCO	CTAD
ASCO	CTAD
ASCO	
0 - 0 - 17	Descriçue Por un
0-0-17	Description and the set is satisfied for use in light first, will applied, implicit, and exclusion and a satisfied for use in light first, will applied, implicit, and exclusion applications, and Austrieu" is the gamp or further that in a field fit for storage products with classe wave, leagh applicity and products path was among a satisfies with classe wave, leagh applicity and products path was among an and applications" and the same storage and products path was among an and applications of a first satisfies and the products path was among an and applications of a first satisfies and the products of the same satisfies and the same satisfies and the same satisfies and the same satisfies and the same satisfies and the same satisfies and satisfies and sat
GUARANTEED ANALYSIS	In a field, for their two reading, considered with closed works, begin regulating and producing units in surveyment annual? If Annual their international and a series. Native Applications: Concerning & andre for good series manager. The follow series
Soluble Potash (K,O)	And a figure and the second second second second second second the first second
Derived from seaweed extract: kelp (Ascephyll nodosum) and potossium hydroxide	form services to receive depend on the defenses. Ref applications had applied to mark to the heads to many with and on-
nonsening and politicide updratice	Com Comparing the construction of the
F000143	Name Control and a second second second and a second secon
Information regarding the contents and levels of metatalism this product is available on the internet at https://www.aophio.org/met	ngla, trini Ana krise and charter and the second and frank in these unders interrupt.
Benefits of thes: Consident use of Assoliton" supplements a well-bolion nutrition program. Use Assoliter" to increase yield and quality, impro-	read ong 178
Indiffion program. Use Availine [®] to increase yield and quality, impro- plicit nutrition, improve prior additionment and development, improve pr and experies may potential during periods of dress. To achieve the development the levels of many and mission with two head lie addition the langer of the	The served is a served in the server of the
production. Design and Handling Product should be stored many from information	
heat. Consultable Austhor" a consultable with road furthers, herbitities is	and Refer Apply 1.10: 2 pounds part acres thereing at practice with repart Residence among 1.50 place. Applications are bar made within 1.50 place and Residence and the provide the anticipation bars.
and association. Some pill adjustments may be required with acide rate autocrants after the product has completely devolved in the true when mixed with contra markers. However, and surplices, with the water	for When patient of each in a reconstruction scheme activity approach party 12
mixing with calcium products, thereacypig mix Aussizer" with the wetwo to prior to adding the calcium product. If interaction of chemicals is written compatibility for its recommended.	1.1.1.1.1.1.1.1.1.1.1.1.1.1.1.1.1.1.1.
	many every 1-4 weeks from heroard to dominant Applications can be hade when the units the set Apply 3 failure prior to perform the performance determines.
• NAMENCY EXCENDED The resultance variation that the product surfaces to description and a secondary to the average point on the internation and in with the description under exceed conditions. Also fing a specific production are exceeded as a second section of a second back or a weight or antifering produc- national and the internet second sections of a second back or an exceeded or and and the second section of the internet of the second section of the internet of the internet second sections of a section of the internet of the internet of the internet second section of the internet of the internet of the internet second section of the internet of the internet of the internet section of the internet of the internet of the internet of the internet section of the internet of the internet of the internet of the internet section of the internet of t	In detection according to the second
EVAIDATE INCLUSES The structure waves to the fragment product partners to be the structure of the structure	Manufactured and guaranteed by:
successionably or ferma for a pintrador program for any offer segment or ingle analytic debut down.	et errent Academ Seeplants Einhed 20 Steam Associa Controlociti Association
-	Canada, BJB 108
OMRI 4	
	April - 192 and 124
-	
	Alle
NET WEIGHT:	ACADIAN
44.1 lb 20 kg	

APPLICATION METHODS AND RATES

For information on optimal application rates and timings for your crop, and for crop-specific usage rates and timings, please refer to the label.

CROP	RATE PER ACRE	RECOMMENDATIONS & TIMING
Fruit & Nut Crops		
Strawberry	1.25 – 2.5 kg per hectare (0.5 to 1 kg per acre)	Apply at planting every 7-30 days. Applications can be made either foliar or to the soil. Apply 3-5 days prior to an anticipated abiotic stress.
Woody Perennials (Trees, Vines, Bushes)	1.25 – 5 kg per hectare (0.5 to 2 kg per acre)	Apply starting at growth in the spring. Repeat treatments every 7-30 days. At transplanting, a root treatment can be used. Post-harvest applications can be made every 1-4 weeks from harvest to dormancy. Applications can be made either foliar or to the soil. Apply 3-5 days prior to an anticipated plant stress.
Vegetable Crops		
Vegetable Crops	1.25 – 2.5 kg per hectare (0.5 to 1 kg per acre)	Apply at planting with repeat treatments every 7-30 days. Applications can be made either foliar or to the soil. Apply 3-5 days prior to anticipated stress event.
Field Crops		
Corn, Soybeans, Potatoes	1.25 – 2.5 kg per hectare (0.5 to 1 kg per acre)	Apply at planting with repeat treatments every 7-30 days. Applications can be made either foliar or to the soil. Apply 3-5 days prior to an anticipated stress event.
Hydroponics		
Hydroponic Applications	Dilute AscoStar to a ratio of 0.015 g/L to 0.025 g/L.	In a recirculation system, replace solution regularly (every 1-2 weeks). In a non-recirculation system, apply solution with every pulse.
METHOD	APPLICATION INFORMATION	NOTES
Rooting/ Transplant	To encourage the establishment of new transplants, treat roots with a solution of AscoStar at the rate of 10 to 30 grams per 10 litres of water (2.5 to 7.5 dry ounces per 20 gallons of water) prior to transplanting.	
Soil	Soil applied treatments can be made by mixing with soil-applied fertility, directed sprays to the soil, sidedress treatments, applications through the irrigation systems or other methods which effectively apply AscoStar to the soil. Refer to label for crop specific rates and application timing.	Avoid heavy irrigation following application as that could leach material beyond the root system of the crop.
Foliar	Foliar spray should be applied as a fine mist, with low fluid velocity until the foliage is wet. See label for crop specific rates and application timings.	For best results apply during the cool part of the day or when temperatures are below 29°C. Do not spray just before or after rainfall or sprinkler irrigation. Use a non-ionic surfactant after the product has completely dissolved in the tank solution. Refer to the surfactant recommended rate based on use pattern.
Late Season & Post Harvest	AscoStar is an excellent way to prepare perennial crops for next season's growth. Apply to the soil or foliar using above methods. Refer to label for crop specific rates and application timing.	Post-harvest applications can be made every 1-4 weeks from harvest to dormancy.

Compatibility: AscoStar is compatible with most herbicides, insecticides, fungicides and fertilizers. Some pH adjustments may be required with acidic mixtures. Use a non-ionic surfactant after the product has completely dissolved in the tank solution. Refer to the surfactant recommended rate based on use pattern. When mixing with foliar fertilizer products, thoroughly mix AscoStar with the water in the tank prior to adding the foliar fertilizer. If interaction of chemicals is unknown, a "jar" compatibility test is recommended.







APPLICATION METHODS AND RATES

For information on optimal application rates and timings for your crop, and for crop-specific usage rates and timings, please refer to the label.

RATE PER ACRE

2.5 to 5 litres per hectare (1 to 2 litres per acre)

2.5 to 10 litres 1 to 4 litres per acre)

CROP

Fruit Crops

Fruit Crop

Perennial Crops (Trees, vines, Bushes)

Stella Maris[®] is the critical step to condition plants to produce when it matters the most by giving your crop strong early growth, increased nutrient uptake, and the ability to tolerate whatever Mother Nature dishes out for your best season yet. Stella Maris is a high-concentrate liquid *Ascophyllum nodosum* seaweed extract biostimulant designed for soil and foliar use.

Stella Maris enhances crop quality and productivity by supporting root growth and early establishment, boosting nutrient use efficiency, and helping plants increase their tolerance to challenging growing conditions that can rob yield, such as drought, heat, chill, and salinity.

STELLA MARIS

PRODUCT BENEFITS

Stella Maris enhances root initiation, elongation and branching, which leads to improved plant establishment and facilitates greater uptake of water and nutrients.

- Natural chelators (which bind to micronutrients) present in Stella Maris improve the bioavailability and translocation of nutrients within the plant
- By increasing chlorophyll production within the plant, Stella Maris improves photosynthesis for greater plant productivity
- Stella Maris activates antioxidant production and increases water retention, which reduce the impact of environmental stresses including drought, heat, salinity and chill
- Helps plants produce energy, and its components act as precursors that encourage plants to produce new active compounds that in turn boost crop quality and yield
- Increases fruit and vegetable quality and uniformity, with better sizing, reduced culls, better color, delayed senescence, higher brix, and increased shelf life

Vegetable Crops 2.5 to 5 litres per hectare (1 to 2 litres per acre) Vegetable **Greenhouse & Transplants** 40 mL in 10 litres of water Hydroponics Hydroponic 0.035 mL/L to 0.070 mL/L METHOD **APPLICATION INFORMATION** Greenhouse & Transplants Apply 40mL in 10L of water via irrigation system on a weekl Soil-applied treatments can be made by mixing with soil-Soil fertility, directed sprays to the soil, side-dress treatments, applications through irrigation systems. Refer to label for I Foliar Foliar spray should be applied as a fine mist, with low flui velocity until the foliage is wet. See label for crop-specific application timings. Late Season & Post Harvest An excellent way to encourage root growth and prepare perennial crops for next season's early growth. Refer to la for rates. Hydroponics Dilute Stella Maris to a ratio of 0.035mL/L to 0.070mL/L

Compatibility: Stella Maris is compatible with most insecticides, fungicides, and fertilizers. Some pH adjustments may be required with acidic mixtures. If surfactants are used, please add at the end of the tank mixing process. When mixing with calcium products, thoroughly mix Stella Maris with the water in the tank prior to adding the calcium product. If interaction of chemicals is unknown, a "jar" compatibility test is recommended.

ACTIVE INGREDIENT	Ascophyllum noc
FORMULATION	Liquid
MODE OF ACTION	Biostimulant
PACKAGING	Case: 5 L x 4 Case: 9.4 L x 2 Drum: 208 L Tote: 1000 L



	RECOMMENDATIONS & TIMING
	Starting at planting with repeat treatments every 7-30 days. Applications can be made either foliar or to the soil. Apply 3-5 days prior to an anticipated plant stress.
	Starting at spring growth. Repeat treatments every 7-30 days. At transplanting, a root treatment can be used. Post harvest applications can be made every 1-4 weeks from harvest to dormancy. Applications can be made either foliar or to the soil. Apply 3-5 days prior to an anticipated plant stress.
	Starting at planting with repeat treatments every 7-30 days. Applications can be made either foliar or to the soil. Apply 3-5 days prior to an anticipated plant stress.
	Application via the irrigation system on a weekly basis.
	In a recirculation system, replace solution regularly (every 1-2 weeks). In a non-recirculation system, apply solution with every pulse.
	NOTES
ekly basis.	Applications can be made on a weekly basis. After transplant application, switch to a soil or drench program.
I-applied s, and r rates.	Applications can be made at 2- to 4-week intervals throughout the growing season. Avoid heavy irrigations following application.
uid ïc	Do not apply in rain, high winds, or extreme temperature conditions; Apply during the cool part of the day or when temperatures are <85 degrees Fahrenheit (29 degrees Celsius); Do not spray just before or after rainfall or sprinkler irrigation; Use a surfactant for maximum dispersal and leaf adherence.
label	Soil or foliar application. Post-harvest applications can be made every 1-4 weeks from harvest to dormancy.
L	In a recirculation system, replace solution every 1-2 weeks. In a non- recirculation system, apply solution with every pulse.

dosum



Organic Products

Acadian Plant Health products (Acadian® Organic, Stella Maris® Organic, AscoStar™ and Stimplex®) are acceptable for use in organic crop production according to the USDA National Organic Program (NOP), the Canadian Organic Standards (CGSB-32.310 & .311), and the EU Organic Regulations (2018/848 & 2021/1165). Always read and follow label instructions. Growers should confirm all inputs are approved by their organic certifier prior to use.

To learn more about our biostimulant products or how you can integrate them into your conventional or organic crop management plan, please contact your Acadian Plant Health representative for information.



Notes

Notes	Notes	



Notes		



We took on the Mother of all challenges. (as in Nature that is)

Climate change demands we all change. So let's drive productivity more sustainably, together. Let's combine our expertise in biostimulants, crop protection, and fertilizer technologies for the betterment of plant and planet.



30 Brown Avenue Dartmouth, Nova Scotia, Canada B3B 1X8

Tel: 1-902-468-2840 Toll Free: 1-800-575-9100 (USA & Canada) askus@acadian.ca www.acadianplanthealth-na.com

@ Acadian Seaplants Limited. All rights reserved. Acadian Plant Health™, Acadian*, AscoStar™, Advassa™, Stella Maris*, Stimplex* and Toggle* are trademarks of Acadian Seaplants Limited.